## **EXHIBITIONS**

EPSOM DOWNS RACECOURSE







## WELCOME TO

#### **EPSOM DOWNS RACECOURSE**

The home of the greatest flat race in the world 'The Investec Derby',

Epsom Downs Racecourse is steeped in history and tradition yet offers

modern and contemporary facilities.

Epsom Downs Racecourse is a flexible venue with space for small scale consumer exhibitions and trade shows, product launches and even first time events perhaps to test the market.

Epsom Downs Racecourse is located only 18 miles from Central London.

Easily accessible by road via both the M25 and A3 and with frequent trains from London Waterloo to Epsom. There is also an on-site Holiday Inn with 120 stylish, modern and contemporary bedrooms.

Exhibitors and visitors can expect spectacular views over the unique racecourse and the Surrey Downs beyond. With ample free parking, free WIFI and expert catering support throughout your event this historic racecourse offers everything you need.

With a dedicated team looking after your event you can be sure that you and your exhibitors and visitors will experience a truly first-class service.







## **WHY CHOOSE**

### **EPSOM DOWNS RACECOURSE**

#### LOCATION / ACCESSIBILITY

- Easily accessible from the M25 and A3
- Trains to and from London to Epsom, 30 minutes
- Stunning views across the Surrey Downs
- Free car parking spaces for exhibitors and visitors
- Excellent venue access for exhibitors direct into the hall for build up and break down
- Hotel on site at the racecourse, Holiday Inn Express

#### **VENUE SPACE**

- One main exhibition hall supported by a variety of other rooms of different sizes means Epsom Downs is well equipped to deliver even the most complex of events

#### **CUSTOMER DEMOGRAPHIC**

- Significant % of ABC1s living within the region that have high disposable levels of income
- Internal CRM database

#### **SUPPORT**

- Dedicated and experienced event managers assist event organisers in planning and implementing their event
- The marketing team provide invaluable marketing support to event organisers should they wish to utilise it
- The catering team are on hand to provide award-winning cuisine upon request

#### **BRAND / EXISTING PORTFOLIO**

- Epsom Downs is an established brand that is well recognised and provides excellent association opportunities for events looking to increase profile
- Epsom Downs has a proven track record for delivering a variety of complex events to both Trade and Consumer audiences alike

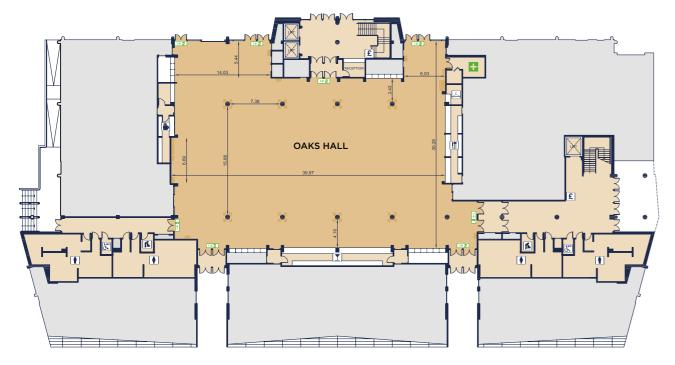
REYS

## **FACILITIES & FLOORPLANS**

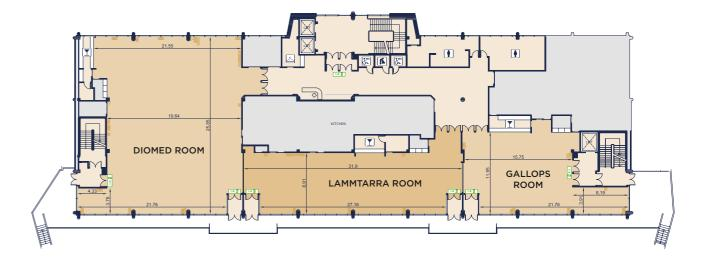
### OAKS HALL

Our largest space at Epsom Downs Racecourse, Oaks Hall is situated in the Duchess Stand and has 1,117.35m<sup>2</sup> of outstanding ground floor easily accessible space and a ceiling height boasting 5.57m. With state of the art facilities it is a purpose built event hall that makes it ideal for exhibitions and product launches. The supporting conference and banqueting suites of varying sizes on the first and second floors of the Duchess Stand are ideal for seminar areas and workshops as well as exhibitor parties and awards dinners.

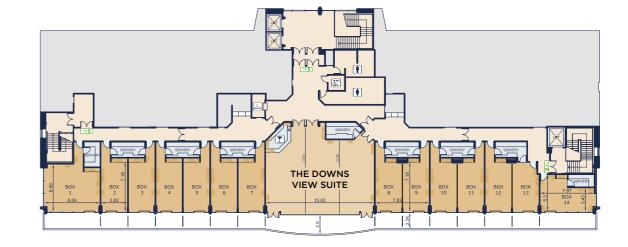
#### **GROUND FLOOR**



#### **FIRST FLOOR**



#### **SECOND FLOOR**





# ADDITIONAL INFORMATION

#### The hire charges include the following services and facilities:

- Access from 08.00-22.00 hrs
- Standard hall heating and lighting
- Overnight security from last night of build-up to last open morning of event (18.00-08.00 hrs)
- Public area cleaning during open days of event (catering areas, gangways, toilets)
- Provision of agreed catering areas
- Free parking for visitors, organisers, exhibitors and contractors
- Dedicated event management
- Wifi

#### You may also have to budget for the following additional services:

- Event stewarding
- Car park attendants
- Cleaning
- Cloakroom staff
- Mains electrics supplied by Richard Norman Electrics
- Furniture
- First aid cover
- Insurance







## **HOW TO FIND US**

## EPSOM DOWNS RACECOURSE, EPSOM DOWNS, SURREY, KT18 5LQ

Epsom Downs is located in the heart of the Surrey countryside, with enviable views of the London skyline.

#### **BY CAR**

The racecourse is just a few minutes from Epsom Town Centre on the B290 Epsom Downs Road or alternatively just off junction 9 of the M25. If you are using satellite navigation, please key in the postcode KT18 5LQ.

#### **PARKING**

There is plenty of on-site car parking available for all events held at Epsom Downs Racecourse. For electric car users, there are two Polar "fast charge" points in operation in the main car park.

#### **BY METROBUS**

Metrobus operates a 460, 480 and 406F service which runs from Epsom Town Centre to Tattenham Corner Station. It is an easy way to reach the racecourse in just 3 stops.

#### BY TRAIN

Epsom Station is connected by both South West Trains and Southern Trains with connections from London Waterloo & London Victoria. Take a 10 minute taxi or bus ride from the station. Tattenham Corner Station is approximately a 1/2 mile walk to the racecourse, and Epsom Downs Station is approximately a 1 mile walk.

#### BY AIR

Heathrow Airport is approximately 27 miles from the racecourse. Gatwick is approximately 18.5 miles from the racecourse.

#### **HOLIDAY INN EPSOM DOWNS**

On-site accomodation offering 120 well equiped rooms, with en-suite bathroom facilities.



# FOR MORE INFORMATION PLEASE CONTACT

Jockey Club Venues London Region

Tel **01372 460 460** 

Email epsom.events@thejockeyclub.co.uk

WWW.EPSOMDOWNS.CO.UK